RaboAgConnect.com User Guide





Contents

Page	Topic
3	Welcome
4	Registration
7	Forgot Password
8	Current Loans
9	Transactions
10	Payments • Paying when bill is due • Paying when no bill is due • Paying when bill is past due • Add/edit payment bank accounts
12	Advances
13	Swap Payments



Welcome to RaboAgConnect.com



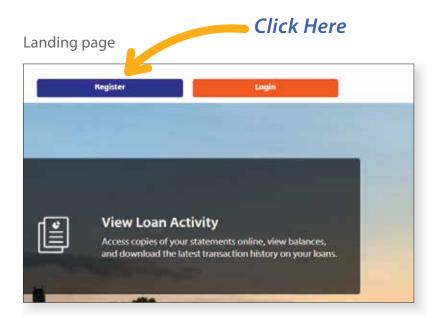
If you have questions or issues contact **Customer Connect**.

Toll free: 855-722-7766 *Fax*: 877-655-9512



Registration

All users will need to register for a new account from the landing page or login page of RaboAgConnect.com.

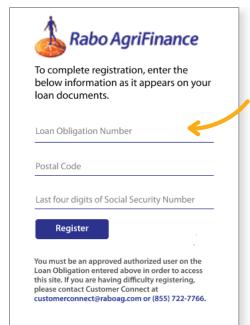


Or

Login page



Register loan account



Find this on your loan documents and statements

Postal code and SSN are associated with the user (borrower, co-borrower, or authorized user)

Registration



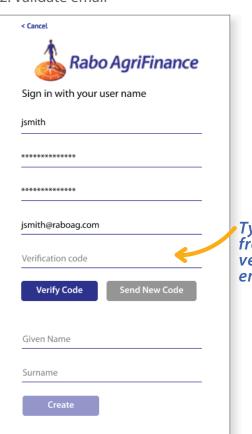
1. Create username/password



Password must be between 8-64 characters and have 3 of the following:

- a lowercase letter
- an uppercase letter
- a number
- a symbol

2. Validate email



Type code from verification email here

3. Create account



4. Add phone number for multifactor verification



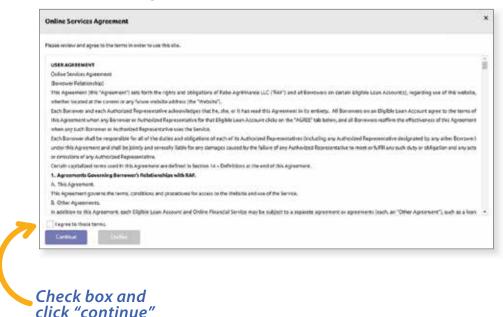
5. Verify phone number

🚵 Rabo AgriFir	nance
Enter a number below that we can or phone to authenticate you.	send a code via SMS
United States (+1)	٧
3149999999	×
Enter your verification code below, or	send a new code
Verification code	

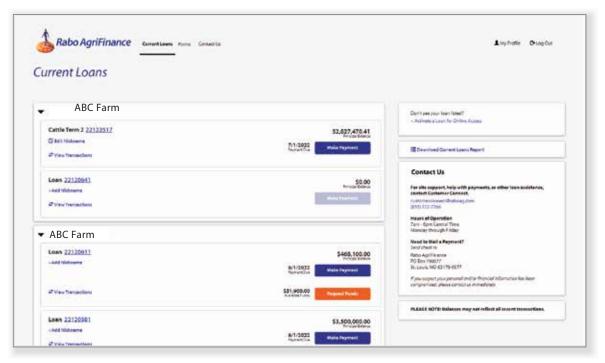


Registration

Online services agreement



Current Loans - home page





Forgot Password

If a user forgets their password, they can perform a reset on their own from the login page and no longer need to call Customer Connect to do so.

1. Forgot password



2. Confirm username



3. Validate phone number

Rabo Ag	griFinance
send a code via SMS or	number on record for you. We can phone to authenticate you.
	6

4. Phone number confirmed



5. Create new password



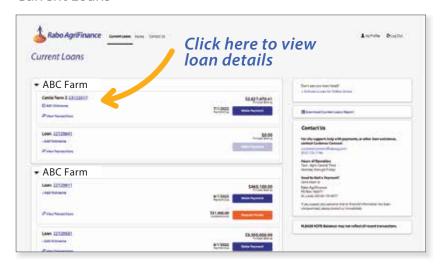
Password must be between 8-64 characters and have 3 of the following:

- a lowercase letter
- an uppercase letter
- a number
- a symbol

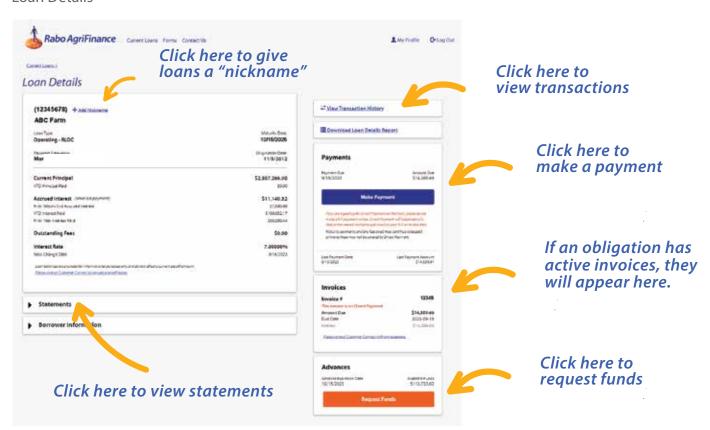


Current Loans

Current Loans



Loan Details

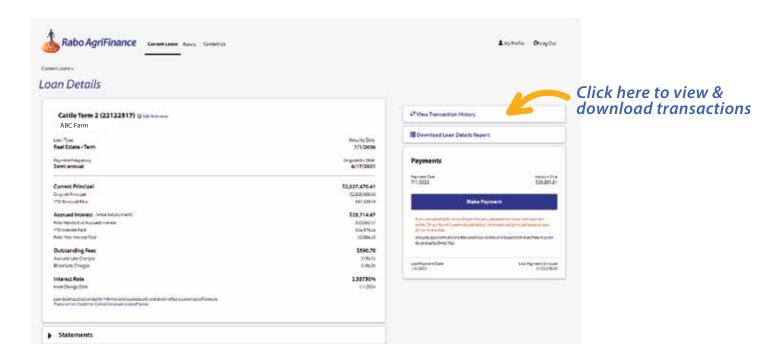


Users have the option of creating nicknames for their obligation(s) within the site to allow for easier loan/line recognition.

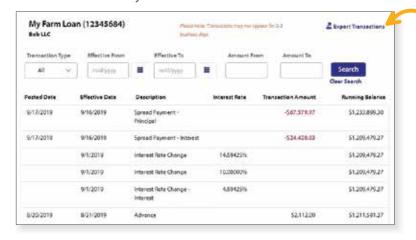


Transactions

Transactions



Transaction history



Click here to export transactions

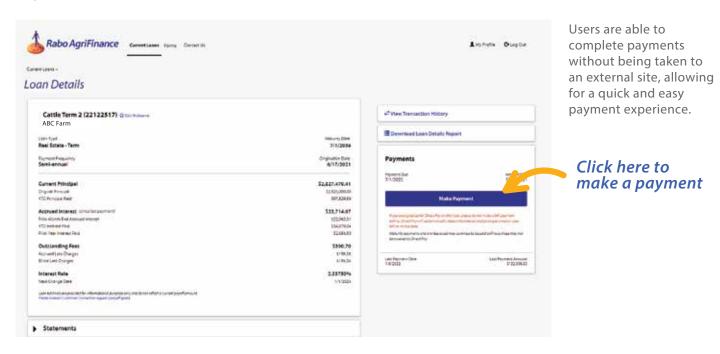


Users can export their transaction history to a PDF or Excel file.

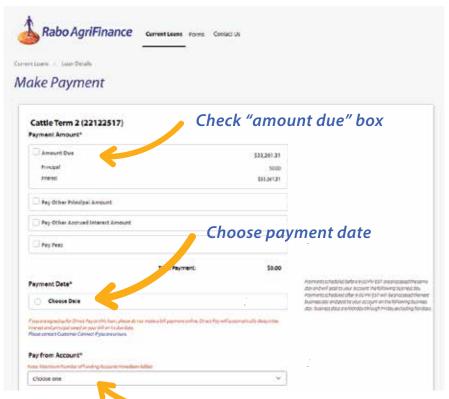




Payments



1. Paying bill when due



Select account

2. Review payment message



3. Payment confirmation message

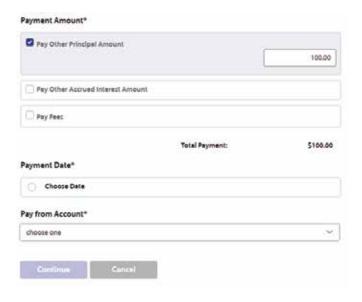




Payments

Users have the ability to pay fees, additional principal, and additional accrued interest from the site.

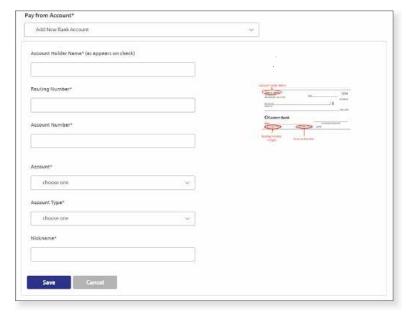
Paying when no bill is due



Paying past due bill

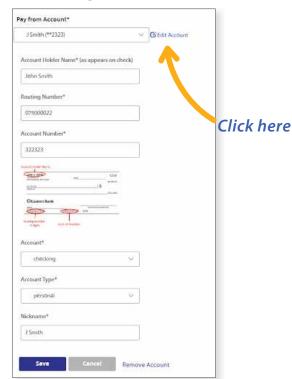


Add bank account



Bank accounts will be securely stored for ease of making payments.

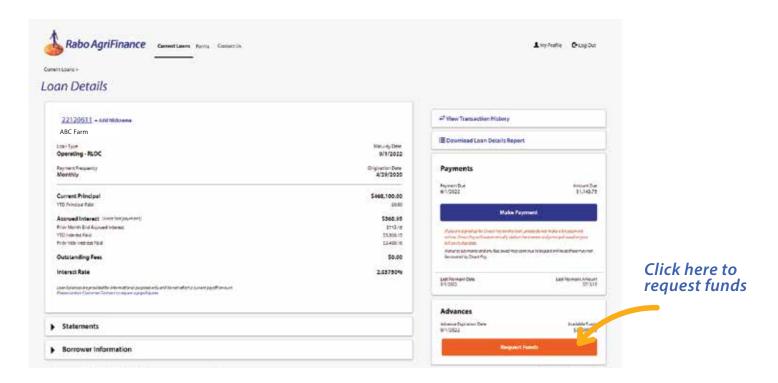
Edit existing bank account



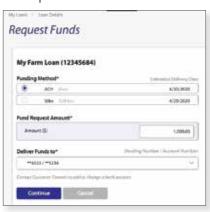




Advances



1. Request funds



2. Review request



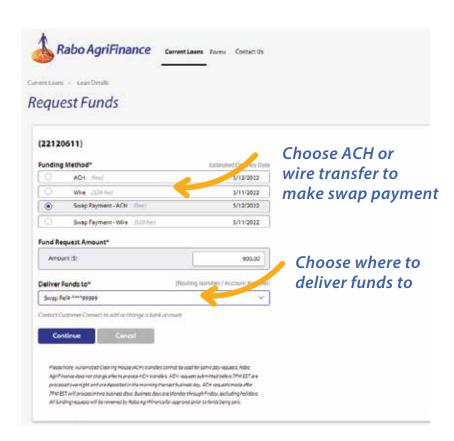
3. Review confirmation message





Swap Payments

If a user has a swap payment account(s), users can make swap payments through the request funds page.



There is a fee for wire transfers. ACH payments cannot be used for same day requests.



